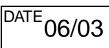


SERVICE





TECHNICAL BULLETIN

Passenger Footwell Water Leakage – Leakage At Pollen Filter Housing – Install Water Shield MODEL 2002-03 MY X-TYPE

VIN C00001-D16994

Issue:

On some 2002-03 MY X-TYPE vehicles within the above VIN range, customers may complain of water leaking into the passenger footwell.

A water shield is now available that can be installed on the curb side of the pollen filter housing to eliminate this concern.

Action:

In case of a verified customer complaint of water leaking past the pollen filter housing, install a water shield as outlined below.

WORKSHOP PROCEDURE

- 1. Remove pollen filter. (See Workshop Manual, JTIS CD ROM, section: 412-01, SRO 76.10.09).
- 2. Remove pollen filter housing securing nuts.
- 3. Displace and remove pollen filter housing.
- 4. If present, remove any excess 'hot melt' glue that may obstruct the installation of the water shield.
- 5. Clean local area of pollen filter housing where water shield will be installed.

6. For pollen filter housings with a double slot, cut and remove material from water shield (Illustration 1).

Note: Ensure four corners of original cutout remain for location purposes.

Note: Sufficient material should be removed to allow water shield to seal flat against housing.

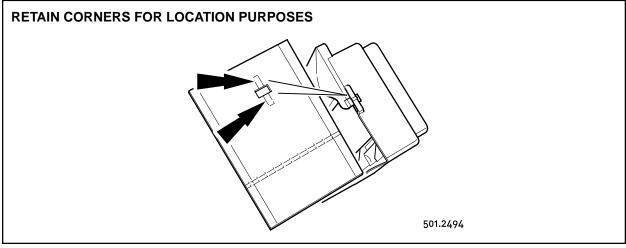
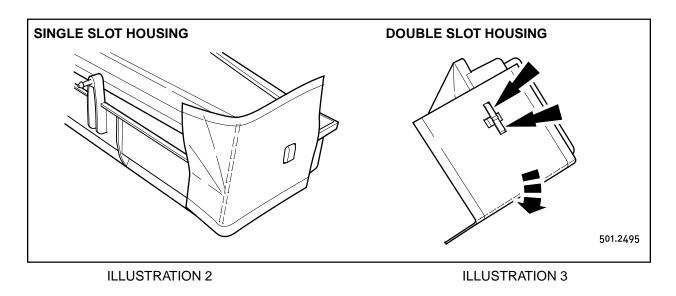


ILLUSTRATION 1

7. Remove and discard backing paper from water shield, align and affix water shield to pollen filter housing. (Illustration 2 if single slot pollen filter housing) (Illustration 3 if double slot pollen filter housing)





- 8. Install pollen filter housing.
- 9. Install and tighten pollen filter housing securing nuts.
- 10. Install pollen filter. (See Workshop Manual, JTIS CD ROM, section: 412-01, SRO 76.10.09).

Parts Information:

DESCRIPTION

Pollen filter housing water shield (left hand drive)

PART NUMBER C2S 29536 <u>QTY</u> 1

Warranty Information:

Warranty claims should be submitted quoting the information found in the table below. This will result in payment of the stated time and, where applicable parts/miscellaneous expense codes as listed.

Description	SRO	Time	Causal Part Number
Install pollen filter housing water shield	76.94.21	0.5 hrs.	C2S 21290

